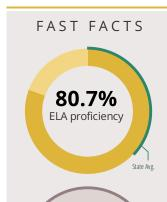
Ellsworth Elem School

• 145 N Sleight St Naperville, IL 60540 **(**630) 420-6338

Grades: K - 5
District: Naperville CUSD 203

Principal: Ms.Cheryl DeGan Superintendent: Mr.Daniel Bridges



average class

size

84%

teacher

retention

students

State Avg.

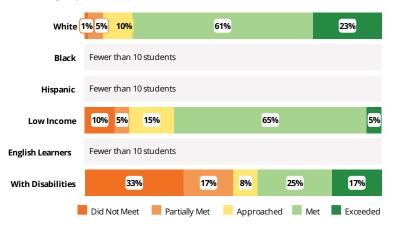
Academic Success

All Illinois students in grades 3-8 take the PARCC assessment each year. High school students take the SAT in Math and English Language Arts.




Success by Student Group

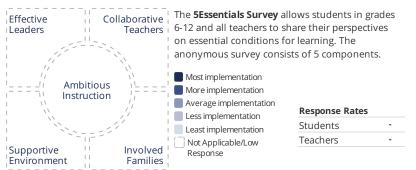
This display shows PARCC ELA performance levels for each student group. No data is shown for groups with fewer than 10 students.



Student Characteristics



School Environment



_ Effective Leaders

Do principals and teachers implement a shared vision for success?

_ Collaborative Teachers

Do teachers collaborate to promote professional growth?

_ Ambitious Instruction

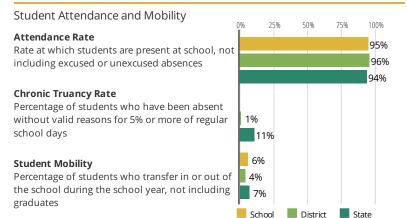
Are the classes challenging and engaging?

Supportive Environment

Is the school safe, demanding, and supportive?

_ Involved Families

Does the entire staff build strong external relationships?



Ellsworth Elem School

School Highlights

Academic Courses

Bilingual Programs/Courses, Bilingual Support, Gifted and Talented Programs, Peer Mentors, Summer School, Supplemental Educational Services (SES) Tutoring, Title 1 Programs

Career Development Courses and Programs

Athletics

Boy's Track & Field, Girl's Track & Field, Running Club

Other Programs and Activities

Physical Education, Heath and Wellness

After School Care, Art Club, DARE program, Family Nights, Homework Club, Jump Start, Lego's Club, Music Club, Neighborhood Association Partnership, Parent Associations, Reading Clubs, Student Council/Government, Tutoring Program

School Personnel Resources

English as a Second Language Teacher, Librarian/Media Specialist, Paraprofessional, Reading Specialist, School Psychologist, School Social Worker, Special Education Teacher, Speech Language Pathologist-non teaching

School Awards

A Day Made Better Award

Facilities

FOR MORE INFORMATION

Visit <u>IllinoisReportCard.com</u> to see additional details about each item of information for this school. There you will find charts spanning multiple years, detailed explanations, resources, more of the school's programs and activities, and powerful tools that let you dig deeper into data.

Most of this data has been collected by ISBE from school districts through data systems. Some information, such as the School Highlights, is entered directly by principals and can be updated throughout the year.

District Finance

Instructional Spending per Pupil includes only the activities directly dealing with the teaching of students or the interaction between teachers and students.



Operational Spending per Pupil includes all costs for overall operations in this school's district, including Instructional Spending, but excluding summer school, adult education, capital expenditures, and long-term debt payments.

	2015	2016	2017	\$15.5k —	
District	\$14,545	\$14,659	\$15,326	\$14.5k —	•—•
State	\$12,821	\$12,973	\$13,337	\$13.5k — \$12.5k —	•—•

Educator Measures

This school has had **3 principal(s)** over the past 6 years. In the last three years, an average of **84% of teachers** return to this school each year.